Ensuring the financial safety of Ukrainian agricultural enterprises in the context of export products and the impact on macroeconomic indicators

Maksym Bezpartochnyi * A; Igor Britchenko B; Olesia Bezpartochna C

^A National Aerospace University N. Zhukovsky "Kharkiv Aviation Institute", 17, Chkalov str., Kharkiv, 61000, Ukraine

^B VUZF University, 1, Gusla str., Sofia, 1618, Bulgaria

^C Entrepreneur (educational services), 11, R. Zorge str., Kremenchuk, 39619, Ukraine

Received: September 28, 2021 | Revised: September 28, 2021 | Accepted: September 29, 2021

JEL Classification: J28, Q17.

DOI: 10.38188/2534-9228.21.3.20

Abstract

This article is devoted to the study of directions of financial safety of Ukrainian agricultural enterprises through the assessment of indicators economic activity and analysis of the export potential of agricultural products. The financial indicators of economic activity of Ukrainian agricultural enterprises, which affect the ensuring of financial safety, are determined. The activity of large Ukrainian agricultural enterprises in terms of their capitalization and formation of own capital are studied. Analyzed the commodity structure of exports agricultural products of Ukrainian agricultural enterprises and determined the amount of foreign exchange earnings from EU countries. Due to economic-statistical and mathematical tools, a study of the dependence of GDP and the euro on foreign exchange earnings from exports of agricultural products of Ukrainian agricultural enterprises to the EU countries. Offered the scheme of directions of maintenance of financial safety of the agricultural enterprises of Ukraine in the context of internal environment of activity of economic entities and stabilization of macroeconomic indicators of the country.

Keywords: exports, foreign exchange earnings, gross domestic product, exchange rate, financial safety, agricultural enterprises.

Introduction

Ukrainian agricultural enterprises are economic entities of the country that make a significant contribution to the development of the national economy – provide food security and form a significant part of GDP. The activities of such entities are focused on both the domestic and foreign markets. The results of Ukrainian agricultural enterprises reflect the real economic situation in the form of results. It should be noted that the economic activity of such enterprises has specific features, such as seasonality of production,

of livestock and the presence crop subcomplexes, low employment agriculture, state regulation of prices for agricultural products, the system of state subsidies, export-import regulation, fluctuations in foreign market conditions, etc. factors actively affect indicators (production and turnover, income and profit, profitability), capitalization and financial safety. The instability of the external environment, the presence of risks and threats financial danger cause to Ukrainian

^{*} Corresponding author:

A Doctor of Economics, Professor at the Department of Economics, Marketing and International Economic Relations, e-mail: confer.piel@gmail.com, ORCID: 0000-0003-3765-7594

^B Dr. of Sciences, Professor Higher School of Insurance and Finance, e-mail: ibritchenko@gmail.com, ORCID: 0000-0002-9196-8740

^c PhD in Economics, Entrepreneur (educational services), e-mail: olesyabezpart@gmail.com, ORCID: 0000-0002-0919-2972

agricultural enterprises.

Given the activities of Ukrainian agricultural enterprises at the present stage, it should be noted that the formation of export potential provides foreign exchange earnings from turnover in foreign markets, which, in turn, ensuring adequate financial safety for these enterprises, and for the state - foreign exchange earnings, which stabilizes the exchange rate in the country, reduces the demand for foreign currency, promotes the formation of GDP, state foreign exchange stabilization reserves, of the national currency.

Large Ukrainian agricultural enterprises, which are represented by agricultural holdings or financial-industrial groups, carry out capitalization through the formation of equity capital in the form of securities, which are

placed on various stock exchanges. Ensuring financial safety through capitalization is realized through the quotation of shares of Ukrainian agricultural enterprises on stock exchanges and depends on a prudent asset management policy, their optimal structure, financial flows, image, etc.

In today's conditions, an important aspect is the intensification of foreign economic activity of Ukrainian agricultural enterprises, namely the export potential. Under favorable climatic conditions, technologies for growing cereals and seeds, technical equipment, exports of agricultural products increase in the context of globalization and international integration, transformation of international economic relations and the structure of the world agri-food market.

Material and methods

Thus, in scientific publications there are studies of methods for assessing the level of financial safety of agro-industrial enterprises, application of the methodology for assessing the level of financial safety and calculation of the integrated index of financial safety assessment to identify the financial condition of agricultural associations (Lynenko & Konyev, 2017). Research of the essence of the mechanism of formation of financial safety of agricultural enterprises concerns development of measures of realization of effective system of protection of entities - maintenance of own functioning, strategy of formation of financial safety of enterprises - for the purpose of vision of prospects of the enterprises, financial prevention of financial threats and negative financial phenomena in the activities of enterprises, stabilization of activity development in the conditions of growth of competition (Khomenko, 2016). The factors influencing the financial safety of agricultural enterprises for the purpose of their stable functioning are assessed, the mechanism of financial safety of agricultural enterprises on the basis of organizational support of financial safety management and stable financial

condition, overcoming threats to financial safety through application of risk minimization tools in agricultural enterprises (Davydenko, et al., 2021). The state of financial safety of Ukrainian agricultural enterprises is assessed, threats at the macro-, meso- and micro-levels of the economy are outlined in order to form measures to minimize such threats (Pataridze-Vyshynska, 2019).

The determinants of increasing economic safety of agricultural regions of Ukraine are considered, the analysis of hidden properties of competitiveness of agricultural entities and their impact on economic safety of regions in the system of production and reproduction process is proposed, a modified systematic approach to assessing the level of economic safety of regions is proposed, taking into account the universal method of expanding the functionality of the indicative components of innovative development and competitiveness agribusiness entities, developed the foundation of structural transformations of the economic safety system of regions through an integrated approach to assessing the potential financial capabilities of agricultural entities (Trusova & Tanklevska, 2019).

Improving the mechanism of development of the innovation potential of the agricultural sector of Ukraine is considered in the direction of ensuring its economic safety substantiation of the relevant strategic imperatives - the effective use of the existing innovation potential; introduction of organic production; use of investment incentives; use the benefits of public-private partnership (Shestakovska & Kushnir, 2019). Economic safety of agricultural enterprises is considered as an effective use of the potential of homesteads, determines the impact of socioeconomic factors on the economic safety of farmers through home production vegetables, it is established that increasing financial safety is achieved through efficient land use and income from its use (Suza, et al., 2021).

Emphasis is placed on the need to assess the state of economic safety of agricultural holdings in Ukraine, pointed out the lack of a single methodology for its assessment (Dub, 2019). On the example of the functioning of agricultural holdings of Ukraine Kernel Holding S.A. and MHP S.A., financial indicators and features of capital formation were studied using the WACC model and the CAPM method (Didukh, et al., 2017). Levels of debt safety, reputation, financial reliability, efficiency of the largest agricultural holdings of Ukraine are considered, the need to improve the system of economic safety of integrated agricultural formations on the basis of full consideration of functional components is indicated (Dub, 2017).

Ensuring the financial safety of agricultural enterprises is considered through the implementation of foreign economic activity (export of products) within the EU. In order to build indicators of trade competitiveness, a set of data on the volume of production and concentration of agri-food products in EU

countries was used. On the example of Romanian agricultural enterprises, an analysis of the impact of indicators on the concentration and competitiveness of foreign trade (Andrei, et al., 2020). The analysis of export potential of the Ukrainian agricultural enterprises with use of the generally accepted methods of the statistical analysis and the analysis of factors of external environment of indirect influence is carried out (Balabash & Huen, 2019).

The commodity-economic dimension of Ukraine's foreign trade, commodity structure of Ukraine's exports and imports, indices of favorable national development environment and efficiency of Ukraine's foreign trade logistics are studied, the state of Ukrainian exports of agricultural products and food in general is presented (Granovska, 2018). The volumes and efficiency of attracting foreign direct investment by enterprises of the agricultural sector, which influence the development of foreign economic activity, have been studied (Fedyuk, 2021).

Considerable attention in research on financial safety of agricultural enterprises to food security, which is based on the concept of food sovereignty and agri-environmentally friendly production systems, is considered on the example of Cuba, Brazil, the Philippines and paradigm of agro-ecological Africa. The development, which is based on revitalization of small farms and social processes of community participation in expanding the rights and opportunities to meet current and future food needs, is substantiated. (Altieri, et al., 2012).

Thus, the research of scientists does not sufficiently cover the problems of ensuring the financial safety of agricultural enterprises. There are no studies of the impact of economic results on the formation of GDP and exchange rate through the receipt of foreign exchange earnings from exports of agricultural products.

Results and discussion

In order to ensure the financial safety of Ukrainian agricultural enterprises, we will assess the indicators of economic activity that affect the final financial results.

The dynamics of production value and turnover of Ukrainian agricultural enterprises is presented in Figure 1.

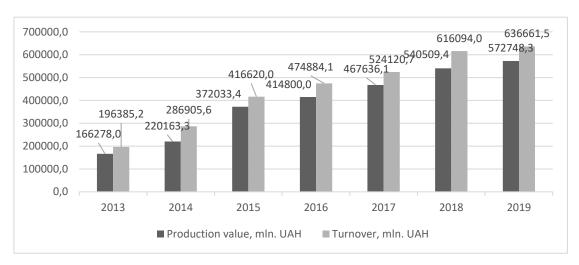


Figure 1 – Production value and turnover of Ukrainian agricultural enterprises in 2013-2019, mln. UAH

Source: built by the authors according to the State Statistics Service of Ukraine

The data of the Figure 1 show that for the period 2013-2019 the production volume and turnover of Ukrainian agricultural enterprises increased by 3.4 and 3.2 times, respectively. The increase in activity is due to magnification in sown areas for growing cereals and their yields, livestock and higher selling prices for crop and livestock products in domestic and foreign markets, which affected the financial safety of Ukrainian agricultural enterprises.

Obtaining financial results should have a direct impact on ensuring the financial safety of the enterprise. Financial results before taxation of Ukrainian agricultural enterprises are shown in Figure 2.

It should be noted that the financial results before taxation of Ukrainian agricultural enterprises in 2019 increased 6.2 times compared to 2013. In 2017, the indicator decreased by 24% compared to 2016 due to increased operating costs and other financial income of Ukrainian agricultural enterprises, which is associated with material costs for the purchase of seeds and agricultural machinery.

Indicators of net profit in terms of costs of Ukrainian agricultural enterprises are presented in Table 1.

According to the Table 1, during the study period there is an increase in costs, which was reflected in the formation of net profit of Ukrainian agricultural enterprises and affected the ensuring the financial safety. Thus, in 2019,

compared to 2014, the largest increase is in the cost of goods sold – 3.0 times, which is due to an increase in selling prices for agricultural products. Operational costs of Ukrainian agricultural enterprises for this period increased 2.6 times, which is due to an increase in purchase prices for seeds, herbicides, agricultural machinery, wage growth, depreciation costs. Taking into account changes in the total costs of Ukrainian agricultural enterprises, we get the result of revenue. It should be noted that during the study period, Ukrainian agricultural enterprises received a revenue. Its largest size in 2015.

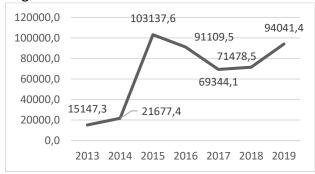


Figure 2 – Financial results before taxation of Ukrainian agricultural enterprises in 2013-2019, mln. UAH

Source: built by the authors according to the State
Statistics Service of Ukraine

The largest decrease in revenue of Ukrainian agricultural enterprises is observed in 2017 – by 24%. In general, a positive financial result in the form of revenue provides financial safety of Ukrainian agricultural enterprises.

n	n. UAH								
	Years	Operational costs	Other costs	Total costs	including cost of goods sold (goods and services)	Revenue (expenditure)			
	2014	212891,7	27638,3	240726,5	151037,8	21481,3			
	2015	307469,1	40397,0	348159,3	231825,1	102849,1			
	2016	339758,9	26042,1	366297,7	278375,7	90613,2			
	2017	402619,4	28011,4	431116,4	328071,3	68858,5			
	2018	487906,0	29168,9	517551,4	400452,2	71002,6			
	2019	549221 4	28354.0	578362 3	456453.0	93255 4			

Table 1 – Revenue generation (expenditure) of Ukrainian agricultural enterprises in 2014-2019, mln. UAH

Source: built by the authors according to the State Statistics Service of Ukraine

Obtaining revenue by Ukrainian agricultural enterprises was reflected in the profitability indicator (Figure 3).

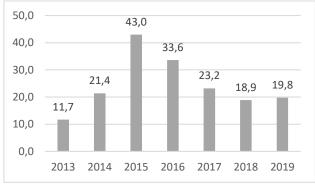


Figure 3 – Profitability of operating and all activities of Ukrainian agricultural enterprises in 2013-2019, %

Source: built by the authors according to the State
Statistics Service of Ukraine

In 2019, compared to 2013, the profitability of Ukrainian agricultural enterprises increased by 8.1%. The highest level of profitability is observed in 2015, due to favorable price conditions in world markets for agrarian products and optimization of

operational costs by Ukrainian agricultural enterprises. In 2018, there is the lowest level of profitability — 18.9% due to the growth of operational and financial costs of Ukrainian agricultural enterprises.

Ensuring the normal profitability of activity allows forming a stable financial safety of Ukrainian agricultural enterprises, to have working capital for production and commercial activities, to increase equity and reserve capital, to update the technical and technological base of production, etc.

Large Ukrainian agricultural enterprises, represented by agricultural holdings, form their equity capital at the expense of their own financial resources and attract external funds, thus ensuring the capitalization and of securities listed on stock exchanges. All this has a positive effect on ensuring the financial safety of Ukrainian agricultural enterprises. The dynamics of equity capital of Ukrainian agricultural enterprises are presented in Table 2.

Table 2 – Equity capital of Ukrainian agricultural enterprises with a breakdown on large, medium, small and microenterprises in 2013-2019, mln. UAH

	Equity capital						
Years		including					
Tears	Total	large	medium	small	of which		
		enterprises	enterprises	enterprises	microenterprises		
2013	156819,9	21630,8	81564,7	53624,4	18145,4		
2014	163931,7	25534,4	82764,8	55632,5	17751,9		
2015	275303,8	59624,2	121673,5	94006,1	30788,7		
2016	369370,9	61377,7	176600,2	131393,0	42392,3		
2017	436337,6	64820,1	209447,2	162070,3	45435,9		
2018	482978,7	63650,0	251174,5	168154,3	41215,7		
2019	522778,7	91593,0	245099,1	186086,6	66086,9		

Source: built by the authors according to the State Statistics Service of Ukraine

According to Table 2, during the study period, the equity capital of large Ukrainian agricultural enterprises increased 4.2 times, which is much more than in medium, small and micro enterprises, despite the fact that the share in the total capital structure of all enterprises is only 18 % (in 2019). The largest share in the structure of equity capital is occupied by medium-sized enterprises. Despite the lowest share in the structure of equity capital (in 2019 - 13%), microenterprises in the agricultural sector have significantly increased its volume -3.6 times due to tax optimization and flexibility in doing activity. The growth of equity capital of Ukrainian agricultural enterprises provided stable financial safety for the period under study.

The capitalization of large Ukrainian agricultural enterprises for the period of July 2021 is as follows: "Ovostar Union" – 123 mln. USD; Avangard – 1 mln. USD; Agroton – 45 mln. USD; Milkiland – 8 mln. USD; Astarta-Kyiv – 307 mln. USD; IMK – 227 mln. USD; Kernel – 1.1 bln. USD; MHP – 577 mln. USD (according to agravery.com).

На забезпечення фінансової безпеки

сільськогосподарських підприємств України активно впливає зовнішньоекономічна діяльність, зокрема, експорт аграрної продукції. Необхідно відзначити, постійний попит на агарну продукцію та зростання цінової пропозиції на закордонних ринках активізує експортний потенціал сільськогосподарських підприємств України, тим самим, суб'єкти господарювання отримують валютну виручку, що впливає на забезпечення фінансової безпеки. Розглянемо товарну структуру експорту продукції сільськогосподарських підприємств України (табл. 3).

Ensuring the financial safety of Ukrainian agricultural enterprises is actively influenced by foreign economic activity, in particular, the export of agricultural products. It should be noted that the constant demand for agrarian products and the growth of price supply in foreign markets activates the export potential of Ukrainian agricultural enterprises, economic entities receive foreign exchange earnings, which affects financial safety. Considering the commodity structure of exports of Ukrainian agricultural enterprises (Table 3).

Table 3 – Commodity structure of exports of Ukrainian agricultural enterprises in 2018-2020, mln. USD

	2018		2019		2020	
Agrarian products		% of the		% of the		% of the
Agrarian products	mln. USD	total	mln. USD	total	mln. USD	total
		volume		volume		volume
Live animals and						
livestock products	1210,6	2,6	1277,0	2,6	1188,2	2,4
Plant products	9886,1	20,9	12914,5	25,8	11883,2	24,2
Animal or plant fats						
and oils	4496,5	9,5	4732,2	9,5	5746,9	11,7

Source: built by the authors according to the State Statistics Service of Ukraine

Based on the data given in the Table 3, the largest share in the structure of agricultural products of Ukrainian agricultural enterprises is occupied by grain crops (more than 20% of total exports). In 2020, the volume of grain exports decreased by 8% compared to 2019 due to the growth of oilseeds and oil exports. The volume of oilseeds exports in 2020 increased by 21.4%, and the share increased by 2.2% compared to

2019. Such changes are due to growing demand for oilseeds and oil abroad due to rising prices. It should be noted that this trend was characteristic of the domestic market.

Considering the geographical structure of foreign trade, we state that a significant part of the products of Ukrainian agricultural enterprises falls on the EU countries (Figure 4).

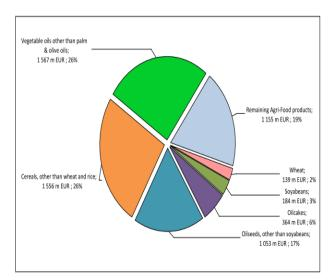


Figure 4 – Top EU Agri-Food imports from Ukraine in 2020

Source:

https://ec.europa.eu/info/sites/default/files/foodfarming-fisheries/farming/documents/agrifoodukraine_en.pdf

The data in Figure 4 show that in 2020, Ukrainian agricultural enterprises exported the most to the EU countries vegetable oil (26%) and cereals (26%). Wheat (2%) and soybeans (3%) were the least exported.

The volume of foreign exchange earnings received from exports of Ukrainian agricultural enterprises to EU countries is presented in Figure 5.

According to Figure 5, in 2020 the volume of foreign exchange earnings for sales of Ukrainian agricultural enterprises to EU countries increased by 50% compared to 2016, including agricultural food and feed products – by 45%. Due to the pandemic in 2019 compared to 2018, these indicators decreased by 14% and 16%, respectively. These trends, of course, affected the financial safety of Ukrainian agricultural enterprises and the macroeconomic indicators of the country.

Given the above, there is a need to study the impact of results of economic activity of Ukrainian agricultural enterprises, including export potential, on the macroeconomic indicators of the country. It should be noted that in this context we are talking about strengthening the exchange rate and growth of GDP.

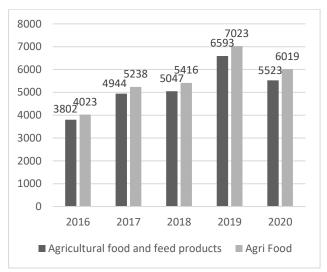


Figure 5 – Evolution of EU Agri-Food imports from Ukraine in 2016-2020, mln. EUR

Source:

https://ec.europa.eu/info/sites/default/files/foodfarming-fisheries/farming/documents/agrifoodukraine_en.pdf

Using the capabilities of the Excel software (correlation function) for 2016-2020, we built the dependence of GDP and the euro exchange rate on foreign exchange earnings from exports of Ukrainian agricultural enterprises to EU countries (Figure 6).

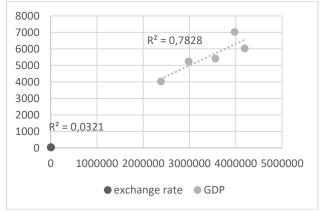


Figure 6 – Dependence of GDP and euro exchange rate on foreign exchange earnings from exports of Ukrainian agricultural enterprises to EU countries

Source: calculated by the authors

The results of the calculations show that there is a direct dependence between foreign exchange earnings from exports of Ukrainian agricultural enterprises to EU countries and GDP (the value of the approximation is 0,7828), there is a slight dependence with the euro exchange

rate (0,0321). This is due to the impact on the exchange rate of other indicators that determine it.

Generalization of researches of economic activity of Ukrainian agricultural enterprises and their influence on macroeconomic indicators allowed to offer the scheme of directions of ensuring the financial safety (Figure 7). Such

directions involve obtaining positive financial results, capitalization and development of export potential. Effective management of these directions will ensure the financial safety of Ukrainian agricultural enterprises and improve of macroeconomic indicators oh the country.



Figure 7 – Scheme of directions of financial safety of Ukrainian agricultural enterprises

Source: suggested by the authors

Conclusions

Thus, in modern conditions the functioning of Ukrainian agricultural enterprises is under the influence of changing external environment, which is manifested in the conditions of economic activity, formation of resource potential and its efficient use, fluctuations of internal and external of conjuncture of agricultural market, state economic policy. Ensuring the financial safety of Ukrainian agricultural enterprises is carried out through the formation of positive financial results, capitalization and asset management of economic entities, increasing export potential, favorable opportunities within the country and abroad, etc.

Studies of financial indicators show positive trends in ensuring the financial safety of Ukrainian agricultural enterprises by increasing production and turnover of agricultural products, revenue, profitability, growth of equity capital and capitalization through quotations of securities on the stock market. The growth of consumer demand and price supply in the domestic and foreign markets of

agricultural products contributed to the growth of export potential and foreign exchange earnings.

The development of agricultural exports and the increase in foreign exchange earnings contributed to the growth of the GDP in the country and the stabilization of the exchange rate. Due to the use of Excel software, defended the dependence and influence of foreign exchange earnings on the growth of GDP and the stabilization of the exchange rate in the country have been established. Positive trends in agricultural exports and foreign exchange earnings from exporters of agrarian products will have a positive impact not only on financial safety of Ukrainian agricultural enterprises, but also on food safety and macroeconomic indicators - meeting the needs of producers of consumer goods in raw materials, food demand, improving trade and payments balances, a positive balance of foreign trade turnover, reducing the state budget deficit, regulating the indicators of central bank of the country.

References

- Lynenko, A., & Konyev, V. (2017). Assessment of financial security of enterprises association participants. Agricultural and Resource Economics, Vol. 3(4), pp. 85-96.
- Khomenko, A. (2016). Mechanism of financial safety formation of enterprises of agroindustrial complex. Baltic Journal of Economic Studies, Vol. 2(2), pp. 184-188. https://doi.org/10.30525/2256-0742/2016-2-2-184-188.
- Shestakovska, T. L., & Kushnir, S. O. (2019). Mechanism of the development of innovative potential of the agricultural sector of Ukraine in the context of provision of economic safety. Scientific Papers of the Legislation Institute of the Verkhovna Rada of Ukraine, Vol. (4), pp. 89-97. https://doi.org/10.32886/instzak.2019.04.0.
- Suza, M. K., Hasan, S. S., Ghosh, M. K., Haque, M. E., & Turin, M. Z. (2021). Financial Security of Farmers through Homestead Vegetable Production in Barishal District, Bangladesh. European Journal of Humanities and Social Sciences, Vol. 1(4), pp. 65-71. https://doi.org/10.24018/ejsocial.2021.1.4.10 3.
- Andrei, J. V., Popescu, G. H., Nica, E., & Chivu, L. (2020). The impact of agricultural performance on foreign trade concentration and competitiveness: empirical evidence from Romanian agriculture. Journal of Business Economics and Management, Vol. 21(2), pp. 317-343. https://doi.org/10.3846/jbem.2020.11988.
- Altieri, M.A., Funes-Monzote, F.R. & Petersen, P. (2012). Agroecologically efficient agricultural systems for smallholder farmers: contributions to food sovereignty. Agron. Sustain. Dev. 32, Vol. 13. https://doi.org/10.1007/s13593-011-0065-6.
- Дуб, Б. С. (2019). Комплексне оцінювання економічної безпеки агрохолдингів України. Вісник Черкаського національного університету. Економічні науки. Вип. 1. С. 102-113.
- Дідух, С., Мініна, В., & Федорова, Т. (2017).

- Оцінка оптимальної структури капіталу агрохолдингів україни (KERNEL HOLDING S.A., MHP S.A.). Food Industry Economics, 9(3). https://doi.org/10.15673/fie.v9i3.631.
- Балабаш О., Ву Хань Хуен (2019). Аналіз експортного потенціалу (на прикладі аграрних підприємств України). Інститут бухгалтерського обліку, контроль та аналіз в умовах глобалізації. Вип. 3-4. С. 46-53. https://doi.org/10.35774/ibo2019.03.046.
- Грановська, В. Г. (2018). Експортний потенціал аграрних підприємств України як індикатора їх конкурентоспроможності. АГРОСВІТ. № 6. С. 32-39
- Дуб, Б. (2017). Сучасний стан і тенденції економічної безпеки агрохолдингів в Україні. Agricultural and Resource Economics, Vol. 3, No. 1, pp. 94-107.
- Davydenko, N., Wasilewska, N., Wasilewski, M., Titenko, Z. (2019). Financial and economic security of agricultural enterprises in the Ukraine. Annals of the Polish association of agricultural and agribusiness economists, Vol. XXI, No. (4), pp. 96-105. https://doi.org/10.5604/01.3001.0013.5240
- Федюк, В. (2021). Аналізування експортної та імпортної діяльності підприємств аграрного сектору України. Traektoriâ Nauki, Vol. 7, No 1, pp. 6014-6021. https://doi.org/10.22178/pos.66-7.
- Пристемський, О. С., Сакун, А. Ж. (2018). Роль страхування у забезпеченні фінансової безпеки розвитку сільського господарства. Економічний аналіз. Том 28, № 4. С. 100-105.
- Трусова, Н. В., Танклевська, Н.С. (2019). Інноваційна парадигма економічної безпеки регіонів у конкурентному середовищі суб'єктів агробізнесу. Економіка АПК, № 11. С. 58-69.
- Захарчук, О. В. (2021). Розвиток експорту агропродовольчої продукції в Україні. Економіка АПК, № 1. С. 28-33. https://doi.org/10.32317/2221-1055.202101028.
- Патарідзе-Вишинська, М. (2019). Оцінювання стану фінансової безпеки суб'єктів аграрного

підприємництва. Вісник Тернопільського національного економічного університету. Вип. 4. С. 29–41. https://doi.org/10.35774/visnyk2019.04.029 Державна служба статистики України. Доступно на: http://www.ukrstat.gov.ua Протягом тижня акції провідних українських агрохолдингів знизилися. Доступно на: https://agravery.com/uk/posts/show/protag

om-tizna-akcii-providnih-ukrainskihagroholdingiv-znizilisa Agri-food trade statistical factsheet. European Union – Ukraine. Available at: https://ec.europa.eu/info/sites/default/files

/food-farmingfisheries/farming/documents/agrifoodukraine en.pdf.