# Spotify Status Dataset

## Mohammad Ayman Mattar and Samy S. Abu-Naser

Department of Information Technology Faculty of Engineering and Information Technology Al-Azhar University, Gaza, Palestine

Abstract: The Spotify Status Dataset is a valuable resource that provides real-time insights into the operational status and performance of Spotify, a popular music streaming platform. This dataset contains a wide array of information related to server uptime, user activity, service disruptions, and more, serving as a critical tool for both Spotify's internal monitoring and the broader data analysis community. As digital services like Spotify continue to play a central role in music consumption, understanding the platform's status becomes crucial for ensuring a seamless user experience. This dataset offers numerous research and analysis opportunities, whether you're interested in exploring service availability trends or investigating user behavior patterns during service disruptions. This study highlights the significance of the Spotify Status Dataset, its potential applications, and the valuable insights it can offer to various stakeholders, from Spotify engineers working to enhance service reliability to researchers studying the effects of downtime on user engagement. It invites readers on a journey through this dataset to uncover the secrets of Spotify's operational status and its impact on music enthusiasts worldwide.

## Keywords: Spotify, Status, Dataset

## Introduction:

The Spotify Status Dataset is a valuable collection of data that provides insights into the real-time operational status and performance of the popular music streaming platform, Spotify. This dataset encompasses a wide range of information related to the platform's functionality, including server uptime, user activity, service disruptions, and more. It serves as a critical resource for both Spotify's internal monitoring and the broader data analysis community.

With the ever-increasing reliance on digital services like Spotify for music consumption, understanding the platform's status is essential for ensuring a seamless user experience. Whether you're an enthusiast looking to explore trends in service availability or a data scientist seeking to uncover patterns in user behavior during service disruptions, this dataset offers a wealth of opportunities for research and analysis.

In this introduction, we will delve into the key aspects of the Spotify Status Dataset, highlighting its significance, potential applications, and the valuable insights it can provide for various stakeholders, from Spotify engineers striving to improve service reliability to researchers investigating the impact of downtime on user engagement. Let's embark on a journey through this dataset to unlock the secrets of Spotify's operational status and its impact on music lovers worldwide.

## **Overview of the Spotify Status Dataset**

The Spotify Status Dataset is a comprehensive repository of data that offers an in-depth look into the operational health of Spotify, one of the world's leading music streaming platforms. This dataset compiles a wealth of information related to the platform's performance and reliability, allowing for a multifaceted analysis of Spotify's service status.

## Key Components of the Dataset:

- Server Uptime: The dataset tracks the availability of Spotify's servers over time, providing a granular view of uptime and downtime periods. This information is crucial for Spotify's engineering and IT teams to ensure continuous service delivery.
- User Activity Metrics: It includes data on user interactions and engagement with the platform during various service states. This data can shed light on how users adapt to service disruptions and whether these events impact their listening habits.
- Service Disruptions: Records of service disruptions, outages, and maintenance windows are meticulously documented. Understanding when and why these disruptions occur is invaluable for maintaining and improving service reliability.
- Geographical Insights: The dataset often includes geographic information, allowing for a regional analysis of service status. This can be beneficial for identifying potential infrastructure challenges in specific areas.
- Time Series Data: Time-stamped data points enable the creation of visualizations and trend analyses, making it possible to identify patterns in service availability and user behavior over time.

#### Significance of the Spotify Status Dataset:

- Service Improvement: For Spotify, this dataset plays a crucial role in optimizing server infrastructure and addressing service disruptions promptly. It aids in identifying bottlenecks and areas where service enhancements are needed.
- User Experience: Understanding how service disruptions affect user behavior helps Spotify tailor its user communication strategies and develop contingency plans to minimize the impact on its global user base.
- Research and Analysis: Researchers and data scientists can leverage this dataset to investigate the relationship between service availability and user engagement. They can explore questions like how downtime affects user retention or whether certain regions experience more disruptions.
- Business Insights: Beyond technical considerations, the data can provide insights into the business impact of service disruptions, helping Spotify make informed decisions about compensation, customer support, and communication strategies.
- Industry Benchmarking: The dataset can be compared with similar datasets from other streaming platforms, contributing to industry benchmarking efforts and fostering healthy competition.
- In conclusion, the Spotify Status Dataset is a valuable resource that offers a comprehensive view of Spotify's operational status. It serves as a critical tool for improving service reliability, understanding user behavior, and advancing research in the field of digital service performance. Its insights have far-reaching implications, benefiting both the company and the wider community of data analysts and researchers interested in the world of music streaming and digital services.

## **Previous studies:**

There may not have been specific academic studies or publicly available datasets focused exclusively on the "Spotify Status" dataset. However, research related to music streaming services, user behavior, and service reliability does exist. Researchers often use publicly available data, user surveys, and other methods to gain insights into this domain. Here are some areas of research that may be related to Spotify and its operational status:

- User Behavior Analysis: Researchers often analyze user behavior data from music streaming platforms, including Spotify. They investigate how users interact with the service, such as which songs are popular, how often users skip tracks, and how playlists are curated. This research helps improve personalized recommendations and user engagement.
- Music Recommendation Systems: Spotify, like other streaming services, relies heavily on recommendation algorithms to suggest songs and playlists to users. Research in this area focuses on developing and evaluating recommendation algorithms for music.
- Service Reliability and Downtime Analysis: While not specific to the "Spotify Status" dataset, some studies examine the impact of service disruptions and downtime on user behavior, satisfaction, and retention. This research helps companies like Spotify understand the consequences of technical issues.
- Music Genre and Taste Analysis: Researchers may use Spotify data to study trends in music taste across different demographics, regions, and time periods. This can be valuable for understanding cultural preferences and music consumption patterns.
- Music and Emotion Analysis: Some studies explore the emotional impact of music and how different genres or songs can influence mood. This research can have applications in mood-based playlists and music therapy.
- Audio Analysis: Music streaming services like Spotify use audio analysis techniques to understand the characteristics of songs. Researchers may work on improving audio analysis methods for music tagging, genre classification, and mood detection.
- Privacy and User Data: With the increasing importance of user privacy, research may focus on the ethical use of user data in music streaming services. This can involve examining the transparency of data collection and usage.
- To find specific studies related to Spotify or music streaming services, you can explore academic databases, such as Google Scholar or academic journals in fields like computer science, data science, and musicology. Keep in mind that research in this field is continually evolving, so there may be more recent studies and datasets available since my last update in September 2021.
- The Spotify Status Dataset presents an opportunity to address several critical issues and questions related to the operational status and user experience of one of the world's leading music streaming platforms. Below is a problem statement that encapsulates the key challenges and objectives that can be addressed using this dataset:

## **Problem Statement:**

• "Despite the widespread popularity of Spotify as a music streaming service, ensuring uninterrupted service availability and understanding its impact on user behavior remains a challenge. The Spotify Status Dataset offers a unique opportunity to tackle the following problems:

- Service Reliability Enhancement: How can we leverage historical Spotify Status data to identify patterns and potential causes of service disruptions? Can we develop predictive models to proactively address downtime issues, thus improving the overall service reliability?
- User Behavior During Service Disruptions: What changes in user behavior occur during service disruptions or maintenance windows? How do these events affect user engagement, retention, and overall satisfaction? Are there strategies that can be employed to mitigate the impact of downtime on users?
- Regional Disparities: Do certain geographic regions experience more frequent service disruptions or downtime? Can we identify infrastructure challenges or network issues in specific areas and devise targeted solutions to enhance service quality?
- Optimizing Communication Strategies: How can Spotify effectively communicate with users during service disruptions or planned maintenance to minimize frustration and maintain user trust? What are the best practices for transparent and timely communication?
- Business Impact Assessment: What is the economic impact of service disruptions on Spotify and its users? Can we quantify the revenue losses, customer support costs, and potential churn resulting from downtime events?
- Benchmarking and Industry Insights: How does Spotify's service reliability compare to other music streaming platforms? Are there industry-wide trends in service uptime, and how does Spotify stack up in this regard?
- The goal of this research is to leverage the Spotify Status Dataset to address these challenges and ultimately enhance the service quality, user experience, and operational efficiency of Spotify. By analyzing historical service data and user behavior, we aim to develop actionable insights and strategies that benefit both Spotify as a company and its extensive user base."

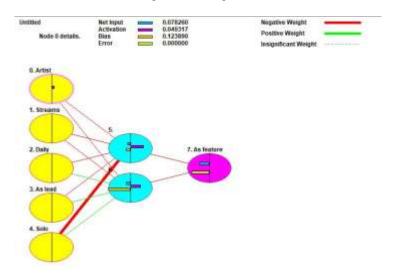
## **Objectives for Analyzing the Spotify Status Dataset:**

- Service Reliability Improvement:
- Identify patterns and root causes of service disruptions to improve overall service reliability.
- Develop predictive models to proactively address potential downtime issues.
- User Behavior Analysis:
- Understand changes in user behavior during service disruptions or maintenance windows.
- Determine the impact of downtime on user engagement, retention, and satisfaction.
- Regional Insights:
- Identify geographic areas with higher service disruption rates.
- Investigate infrastructure and network challenges in specific regions.
- Communication Enhancement:
- Optimize communication strategies to effectively inform and engage users during disruptions or maintenance.
- Develop transparent and timely communication practices.
- Business Impact Assessment:
- Quantify the economic impact of service disruptions, including revenue losses and customer support costs.
- Evaluate potential user churn resulting from downtime events.
- Benchmarking and Industry Analysis:
- Compare Spotify's service reliability to other music streaming platforms.
- Identify industry-wide trends in service uptime and downtime management.
- Predictive Analytics:
- Build models to predict future service disruptions based on historical data.
- Implement proactive measures to minimize downtime.
- Resource Allocation:
- Optimize resource allocation for server maintenance and upgrades based on historical downtime patterns.
- User Experience Enhancement:
- Implement strategies to mitigate the impact of service disruptions on user satisfaction.
- Enhance the overall listening experience during and after downtime events.
- Data Transparency and Accountability:
- Ensure transparency in data collection and usage to maintain user trust.
- Establish accountability measures for monitoring and reporting on service status.
- User Outreach and Feedback Integration:
- Encourage user feedback and incorporate it into service improvement initiatives.

- Engage with the user community to address concerns related to service disruptions.
- Market Expansion and Growth:
- Leverage insights from the dataset to expand Spotify's market presence in regions with historical service challenges.
- Foster growth by ensuring a reliable and seamless user experience.
- These objectives collectively aim to leverage the Spotify Status Dataset to enhance service quality, minimize disruptions, and provide a superior experience for Spotify's users while maintaining transparency, accountability, and competitiveness in the music streaming industry.

## **Proposed ANN Model**

The resulted predictive ANN model is shown in Figure 2 and Figure 7.





#### Validation

The proposed ANN model was able to predict the song with 88.17% accuracy, with about 0.02278 errors as seen in Figure (3). Furthermore, The Model showed that the most effective factor in songs prediction is the solo. More details are shown in Figure (4).

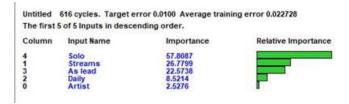


Figure 4: Attributes Importance

owners of								
		S. R.		17	1244	and an	3 Q 4 <mark>8</mark>	
					1.17			
-	1	100	- 11		a state of			
and here	1.100	- C. C. C.	- 14		-			
These for	-15.00	1.00	-1240	-01		1000		
The Division	B 31.874	5.814	1.140	- 14 A	44			
in these	1.1.646	1.11	10.767		21			
	- 444	212.00	1.000	1.10	04	B-12488		
Print.	2.400	-117-	3.44	- 10	04	1.248		
· · ·	41,0.41	15H	0.804			A-12464		
<ul> <li>P. Bellevill.</li> </ul>	5.47	20101	- 1.121		124	N. 1979		
100,764	42,444				·**	2		
Date for	1.1	2.275	1.419	- 52	<u> </u>	1.044		
area, in	- 2. C			-13				
-	3.4.0	- III	122	H	71	1.040		
	- C	-0.00	1.40		1	111		
Contra state	1.10	1), P0+	1.440		-	1.44		
- Barris	1.444	100	1.00	- 11	44	D make		
Contract of the local division of the local	at 1. Atta	1.00	1.44	- 13		C. Oak		
Participal	10.010.000	1,000	1.00	- 53	-	1.44		
Pal. 4 . 10	113.400.	200	1.80	-11				
August des	10.00	21.2494	1.444		10.0	100		
April and	an () , 427 (	3.444	1.11	1.1		5.444		
They at 1	141-1404		-12	- 14	et	2.001		
100(-0-) 100(10)	3.875	G.14t				[計-		
1111111	1.414	0.000	1.10		91	C-245		
1000 million (1990	e 2000-					1.075		
The Links	2.444	1.140	1-1-1		-			
Contraction of the local division of the loc	1.1.4.14	0.000	-110	- 13	11	A		
100		-107				1.040		
and deal	h dia	- C [2] -	- 2.14		100	Long .		
- 110	-1:31-	-2.55	-13		14.1	:::::		
April 1	21.000	1.044	10.8164		44			
i bat		- 200	1.244	1				
- Pail 884 1	Add	3-144	1.400	- 14	101	0.0004		
Participant -	3.344	-112-		-3	114	100		
Bases (1)	<ul> <li>Investor</li> </ul>		10.000	r	91	the state of the s		
Test for	#2-51L	2-101	1.00	- 14	TT	100		
Partia (h		2100	1.00					
COMPANY NO.	R. 2. 11	0.00	5.189		- T	100		
and a second	-045	- 6-221-		- 14	T	CNI-		
40.60	1.44	1.14	- 111			E-01		
1.00	1000	2,195				1111		
Partiel	344	1.000	1.10					
440.000	ALC: NO.	- C 244	1.11		44	Long V		
Danie -	3.48	5.54		- 53	114	1.4.4.2		
Public in		1.44	1.10	- 11	0.0	0.641		
10.044.00	- 11.4.01		10. All 4			1.441		
The same	11-1-14	to their	1.00	r 8/1	18.1	to start		
							Sama Project Sector	

Figure 5: imported pre-processed Dataset

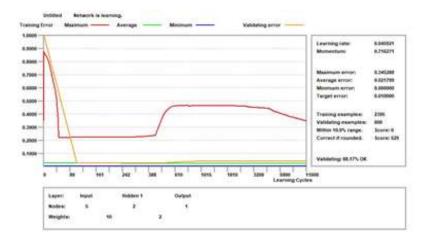


Figure 3: Validation and Error

Learning Learning rate 0.6 I Decay I Optimize Momentum 0.8 I Decay I Optimize	Target error stops			
Validating       Cycles before first validating cycle       Cycles per validating cycle       100       Select       600       examples at random from the	Validating stops         □ Stop when 100       % of the validating examples         are ○ Within 10       % of desired outputs         or ⓒ Correct after rounding			
Training examples = 2995 Slow learning	Fixed period stops			

Figure 6: Parameter values of the ANN Model

Untitled				
Learning cycles: 83	36	AutoSave cycles not set. Validating error: 0.039203		
Training error: 0.0	21830			
Validating results: 88.	17% correct afte	er rounding.		
Grid		Network		
Input columns: Dutput columns:	5 1	Input nodes connected:	5	
Excluded columns:	Ó	Hidden layer 1 nodes:	2	
•••••••		Hidden layer 2 nodes:	2 0 0	
Training example rows: Validating example rows:	2395 600	Hidden layer 3 nodes:	U	
Validating example rows: Querving example rows:	0	Output nodes:	1	
Excluded example rows: Duplicated example rows				
Controls				
7935739735	0.6590	Momentum:	0.7163	
	0.0000			
_earning rate:				
_earning rate: /alidating 'correct' target:		Decay.		
eaming rate: /alidating 'correct' target: [arget error:	100.00%	Decay.		
Learning rate: Validating 'correct' target: Target error: Validating rules No columns have r	100.00% 0.0100		used.	
Learning rate: /alidating 'correct' target: Farget error: Validating rules	100.00% 0.0100 ules set.	Missing data action	used.	

Figure 7: Details of our ANN Model

## **Conclusion:**

In conclusion, the Spotify Status Dataset stands as a vital resource that provides invaluable insights into the real-time operational status and performance of the widely used music streaming platform, Spotify. This dataset encompasses a broad spectrum of information, ranging from server uptime to user activity and service disruptions. Its significance extends to both Spotify's internal monitoring efforts and the broader data analysis community.

In an era where digital services like Spotify play an ever-increasing role in music consumption, understanding and monitoring the platform's status are paramount for ensuring a seamless user experience. Researchers and data enthusiasts alike can find a wealth of opportunities within this dataset, whether they aim to uncover trends in service availability or delve into user behavior during service disruptions.

Throughout this exploration, we have highlighted the importance of the Spotify Status Dataset and its potential applications. It offers valuable insights to a diverse set of stakeholders, from Spotify's engineering teams working tirelessly to enhance service reliability to researchers shedding light on the consequences of downtime on user engagement.

As we conclude our journey through this dataset, we recognize its role in not only improving the Spotify experience but also in contributing to the broader understanding of digital service reliability and user behavior. The Spotify Status Dataset serves as a testament to the power of data in providing insights that benefit both the platform's users and those working diligently behind the scenes to ensure its seamless operation.

#### References

- Zaid, A. A., et al. (2020). "The Impact of Total Quality Management and Perceived Service Quality on Patient Satisfaction and Behavior Intention in Palestinian Healthcare Organizations." Technology Reports 1. of Kansai University 62(03): 221-232.
- 2. Sultan, Y. S. A., et al. (2018), "The Style of Leadership and Its Role in Determining the Pattern of Administrative Communication in Universities-Islamic University of Gaza as a Model," International Journal of Academic Management Science Research (IJAMSR) 2(6): 26-42.
- Salman, F. M. and S. S. Abu-Naser (2019). "Expert System for Castor Diseases and Diagnosis." International Journal of Engineering and Information Systems (IJEAIS) 3(3): 1-10 Saleh, A., et al. (2020). Brain tumor classification using deep learning. 2020 International Conference on Assistive and Rehabilitation Technologies (iCareTech), IEEE. 3.
- 4.
- Salama, A. A., et al. (2018). "The Role of Administrative Procedures and Regulations in Enhancing the Performance of The Educational Institutions-The Islamic University in Gaza is A Model." International 5. Journal of Academic Multidisciplinary Research (IJAMR) 2(2): 14-27.
- Nassr, M. S. and S. S. Abu Naser (2018). "Knowledge Based System for Diagnosing Pineapple Diseases." International Journal of Academic Pedagogical Research (IJAPR) 2(7): 12-19. 6.
- Nasser, I. M., et al. (2019). "Artificial Neural Network for Diagnose Autism Spectrum Disorder." International Journal of Academic Health and Medical Research (IJAISP) 3(2): 27-32. Nasser, I. M. and S. S. Abu-Naser (2019). "Predicting Tumor Category Using Artificial Neural Networks." International Journal of Academic Health and Medical Research (IJAISP) 3(2): 27-32.
- 8. Musleh, M. M., et al. (2019). "Predicting Liver Patients using Artificial Network." International Journal of Academic Information Systems Research (IJAISR) 3(10): 1-11.
- 10
- Musleh, M. M. and S. S. Abu-Naser (2018). "Rule Based System for Diagnosing and Treating Potatoes Problems." International Journal of Academic Engineering Research (IJAER) 2(8): 1-9. Mettleq, A. S. A., et al. (2020). "Mango Classification Using Deep Learning." International Journal of Academic Engineering Research (IJAER) 3(12): 22-29. 11.
- Mettleq, A. S. A. and S. S. Abu-Naser (2019). "A Rule Based System for the Diagnosis of Coffee Diseases." International Journal of Academic Information Systems Research (IJAISR) 3(3): 1-8. Masri, N., et al. (2019). "Survey of Rule-Based Systems." International Journal of Academic Information Systems Research (IJAISR) 3(7): 1-23. 13.
- Madi, S. A., et al. (2018). "The Organizational Structure and its Impact on the Pattern of Leadership in Palestinian Universities." International Journal of Academic Management Science Research (IJAMSR) 14. 2(6): 1-26.
- 15. Madi, S. A., et al. (2018). "The dominant pattern of leadership and Its Relation to the Extent of Participation of Administrative Staff in Decision-Making in Palestinian Universities." International Journal of Academic Management Science Research (IJAMSR) 2(7): 20-43.
- Kashkash, K., et al. (2005). "Expert system methodologies and applications-a decade review from 1995 to 2004." Journal of Artificial Intelligence 1(2): 9-26. Hilles, M. M. and S. S. Abu Naser (2017). "Knowledge-based Intelligent Tutoring System for Teaching Mongo Database." EUROPEAN ACADEMIC RESEARCH 6(10): 8783-8794. 16.
- 17. 18.
- Elzamly, A., et al. (2015). "Classification of Software Risks with Discriminant Analysis Techniques in Software planning Development Process." International Journal of Advanced Science and Technology 81: 35-48.
- 19 Elsharif, A. A. and S. S. Abu-Naser (2019). "An Expert System for Diagnosing Sugarcane Diseases." International Journal of Academic Engineering Research (IJAER) 3(3): 19-27
- Elqassas, R. and S. S. Abu-Naser (2018). "Expert System for the Diagnosis of Mango Diseases." International Journal of Academic Engineering Research (IJAER) 2(8): 10-18. El-Mashharawi, H. Q., et al. (2020). "Grape Type Classification Using Deep Learning." International Journal of Academic Engineering Research (IJAER) 3(12): 41-45. 20. 21.
- 22 El Talla, S. A., et al. (2018). "The Nature of the Organizational Structure in the Palestinian Governmental Universities-Al-Aqsa University as A Model." International Journal of Academic Multidisciplinary Research (IJAMR) 2(5): 15-31.
- EI Talla, S. A., et al. (2018). "Organizational Structure and its Relation to the Prevailing Pattern of Communication in Palestinian Universities." International Journal of Engineering and Information Systems 23. (LIEAIS) 2(5): 22-43.
- Debri, I. and S. S. Abu-Naser (2019). "Knowledge Based System for Diagnosing Guava Problems." International Journal of Academic Information Systems Research (IJAISR) 3(3): 9-15. 24.
- 25
- 26
- Dahouk, A. W. and S. S. Abu-Naser (2018). "A Proposed Knowledge Based System for Desktop PC Troubleshooting." International Journal of Academic Research (IJAISR) 5(5): 9-15. Dahouk, A. W. and S. S. Abu-Naser (2018). "Black Pepper Expert System." International Journal of Academic Information Systems Research (IJAISR) 2(6): 9-16. Ashqar, B. A. M. and S. S. Abu-Naser (2019). "Identifying Images of Invasive Hydrangea Using Pre-Trained Deep Convolutional Neural Networks." International Journal of Academic Engineering Research 27. (IJAER) 3(3): 28-36
- Anderson, J., et al. (2005). "Adaptation of Problem Presentation and Feedback in an Intelligent Mathematics Tutor." Information Technology Journal 5(5): 167-207. 28
- Anderson, J., et al. (2005). Adaptation of Problem Presentation and Feedback in an Intelligent Mathematics 1 utor. "Information Technology Journal 5(5): 167-207. AlZamity, J.Y. and S. S. Abu-Naser (2018), "A Cognitive System for Diagnosing Musa Acuminata Disorders," International Journal of Academic Information Systems Research (IJAISR) 2(8): 1-8. Al-Shawwa, M. and S. S. Abu-Naser (2019), "Knowledge Based System for Apple Problems Using CLIPS." International Journal of Academic Engineering Research (IJAER) 3(3): 1-11. Alshawwa, I. A., et al. (2020), "Analyzing Types of Cherry Using Deep Learning." International Journal of Academic Engineering Research (IJAER) 4(1): 1-5. Al-Nakhal, M. A. and S. S. Abu-Naser (2017), "Adaptive Intelligent Tutoring System for Icarring Computer Theory," EUROPEAN ACADEMIC RESEARCH 6(10): 8770-8782. Almurshidi, S. H. and S. S. Abu-Naser (2017). "Design and Development of Diabetes Intelligent Tutoring System," EUROPEAN ACADEMIC RESEARCH 6(9): 8117-8128. 29 30.
- 31.
- 32
- 33. 34
- Almasri, A., et al. (2019). "Intelligent Tutoring System control of Database and Everyphical Color-2018." International Journal of Academic Engineering Research (IJAER) 3(5): 21-37. Almasri, A., et al. (2018). "The Organizational Structure and its Role in Applying the Information Technology Used In the Palestinian Universities-Comparative Study between Al-Azhar and the Islamic Universities." International Journal of Academic and Applied Research (IJAER) 3(6): 1-22. 35. Al-Habil, W. I., et al. (2017). "The Impact of the Quality of Banking Services on Improving the Marketing Performance of Banks in Gaza Governorates from the Point of View of Their Employees." International 36.
- Journal of Engineering and Information Systems (IJEAIS) 1(7): 197-217. Alhabbash, M. I., et al. (2016). "An Intelligent Tutoring System for Teaching Grammar English Tenses." EUROPEAN ACADEMIC RESEARCH 6(9): 7743-7757. 37.
- AlFerjany, A. A. M., et al. (2018). "The Relationship between Correcting Deviations in Measuring Performance and Achieving the Objectives of Control-The Islamic University as a Model." International Journal of Engineering and Information Systems (IJEAIS) 2(1): 74-89. 38.
- Al-Bastami, B. G. and S. S. Abu Naser (2017). "Design and Development of an Intelligent Tutoring System for C# Language." EUROPEAN ACADEMIC RESEARCH 6(10): 879. 39
- 40 41.
- Alajrami, M. A. and S. S. Abu-Naser (2018). "Onion Rule Based System for Disorders Diagnosis and Treatment." International Journal of Academic Pedagogical Research (IJAPR) 2(8): 1-9. Al Shobaki, M., et al. (2018). "Performance Reality of Administrative Staff in Palestinian Universities." International Journal of Academic Information Systems Research (IJAISR) 2(4): 1-17.
- Al Shobaki, M. J., et al. (2018). "The Level of Organizational Climate Prevailing In Palestinian Universities from the Perspective of Administrative Staff." International Journal of Academic Management 42. Science Research (UAMSR) 2(5): 33-58. 43
- Al Shobaki, M. J., et al. (2017). "Learning Organizations and Their Role in Achieving Organizational Excellence in the Palestinian Universities." International Journal of Digital Publication Technology 1(2): 40-85. Al Shobaki, M. J., et al. (2017). "Impact of Electronic Human Resources Management on the Development of Electronic Educational Services in the Universities." International Journal of Engineering and 44. Information Systems 1(1): 1-19.
- Al Shobaki, M. J., et al. (2016). "The impact of top management support for strategic planning on crisis management: Case study on UNRWA-Gaza Strip." International Journal of Academic Research and 45. Development 1(10): 20-25.
- Al Shobaki, M. J. and S. S. Abu Naser (2016). "The reality of modern methods applied in process of performance assessments of employees in the municipalities in Gaza Strip." International Journal of 46. Advanced Scientific Research 1(7): 14-23.
- 47. Al Shobaki, M. J. and S. S. Abu Naser (2016). "Performance development and its relationship to demographic variables among users of computerized management information systems in Gaza electricity Distribution Company." International Journal of Humanities and Social Science Research 2(10): 21-30. 48.
- Al Shobaki, M. J. and S. S. Abu Naser (2016). "Decision support systems and its role in developing the universities strategic management: Islamic university in Gaza as a case study." International Journal of Advanced Research and Development 1(10): 33-47. Ahmed, A. A., et al. (2018). "The Impact of Information Technology Used on the Nature of Administrators Work at Al-Azhar University in Gaza." International Journal of Academic Information Systems
- 49. Research (IJAISR) 2(6): 1-20.
- Abu-Saqer, M. M., et al. (2020). "Type of Grapefruit Classification Using Deep Learning." International Journal of Academic Information Systems Research (IJAISR) 4(1): 1-5 50
- Abu-Sager, M. M. and S. S. Abu-Naser (2019). "Developing an Expert System for Papaya Plant Disease Diagnosis." International Journal of Academic Engineering Research (IJAER) 3(4): 14-21. 51.
- Abu-Naser, S. S. and S. S. Abu Naser (2018). "Rule-Based System for Watermelon Diseases and Treatment." International Journal of Academic Information Systems Research (IJAISR) 2(7): 1-7. Abu-Naser, S. S., et al. (2011). "An intelligent tutoring system for learning java objects." International Journal of Artificial Intelligence & Applications (IJAIA) 2(2): 86-77. Abu-Naser, S. S. and M. J. Al Shobaki (2016). "Computerized Management Information Systems Resources and their Relationship to the Development of Performance in the Electricity Distribution Company in 52
- 53.
- 54. Gaza," EUROPEAN ACADEMIC RESEARCH 6(8): 6969-7002. 55.
- Abu-Naser, S. S. (2016). "ITSB: An Intelligent Tutoring System Authoring Tool." Journal of Scientific and Engineering Research 3(5): 63-71. 56
- Abu-Naser, S. S. (2009). "Evaluating the effectiveness of the CPP-Tutor, an Intelligent Tutoring System for students learning to program in C++." Journal of Applied Sciences Research 5(1): 109-114. Abu-Naser, S. S. (2008). "IEE-Tutor: An Intelligent Tutoring System for Java Expression Evaluation." Information Technology Journal 7(3): 528-532. 57. 58.
- 59
- AbuEloun, N. N. and S. S. Abu Naser (2017). "Mathematics intelligent tutoring system." International Journal of Advanced Scientific Research 2(1): 11-16. Abu Naser, S. S., et al. (2017). "Trends of Palestinian Higher Educational Institutions in Gaza Strip as Learning Organizations." International Journal of Digital Publication Technology 1(1): 1-42. 60. 61. Abu Naser, S. S., et al. (2016). "Measuring knowledge management maturity at HEI to enhance performance-an empirical study at Al-Azhar University in Palestine." International Journal of Commerce and
- Management Research 2(5): 55-62. Abu Naser, S. S. and M. J. Al Shobaki (2016). The Impact of Management Requirements and Operations of Computerized Management Information Systems to Improve Performance (Practical Study on the 62.
- amployees of the company of Gaza Electricity Distribution). First Scientific Conference for Community Development. Abu Naser, S. S. (2008). "Developing an intelligent tutoring system for students learning to program in C++." Information Technology Journal 7(7): 1055-1060. 63.
- Abu Naser, S. S. (2006). "Intelligent tutoring system for teaching database to sophomore students in Gaza and its effect on their performance." Information Technology Journal 5(5): 916-922. 64
- 65
  - Abu Naser, S. S. (1999). "Big O Notation for Measuring Expert Systems complexity." Islamic University Journal Gaza 7(1): 57-70. Abu Naser, S. S. (1993). A methodology for expert systems testing and debugging, North Dakota State University, USA. 66.
  - 67. Abu Nada, A. M., et al. (2020). "Arabic Text Summarization Using AraBERT Model Using Extractive Text Summarization Approach." International Journal of Academic Information Systems Research (IJAISR) 4(8): 6-9.
  - Abu Nada, A. M., et al. (2020). "Age and Gender Prediction and Validation Through Single User Images Using CNN." International Journal of Academic Engineering Research (IJAER) 4(8): 21-24. 68. 69 Abu Amuna, Y. M., et al. (2017). "Understanding Critical Variables for Customer Relationship Management in Higher Education Institution from Employees Perspective." International Journal of Information Technology and Electrical Engineering 6(1): 10-16.
- 70. Abu Amuna, Y. M., et al. (2017). "Strategic Environmental Scanning: an Approach for Crises Management." International Journal of Information Technology and Electrical Engineering 6(3): 28-34